



S. Hansen, F. Gnutzmann

Prinect PDF Toolbox 2020. New functionality – including document assembly

# **New Features of PDF Toolbox**

General

**PDF** Assistant

Barcode & VDP Editor

Versioning Assistant

New Tool "Assemble Documents"

# 14



# New Features PDF Toolbox 2020

! Functions marked with this symbol are also available in Prepress Manager!





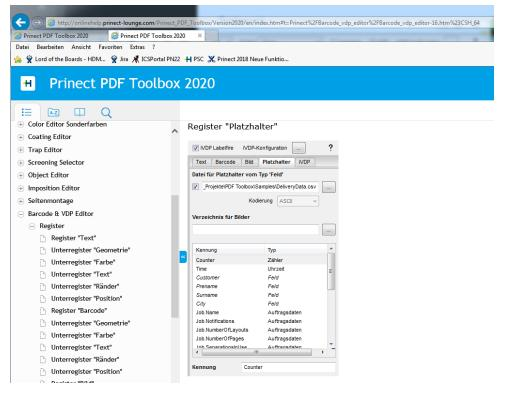
### General

- → Supported Acrobat Versions: Acrobat X, XI and DC
- → Online Help:
  context sensitive online help respecting active Tool
  via "?" icon or pressing "F1" key (Windows) or
  CMD + "?" (Mac)









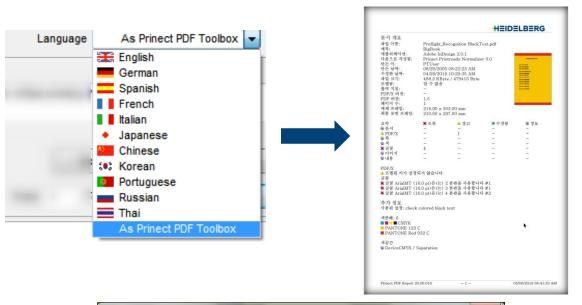
# **PDF Assistant - Preflight**



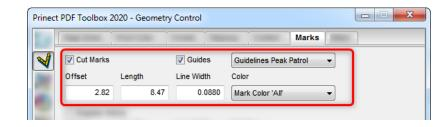
- → Report Language selectable independent of system locale
- → Ready for PDF Version 2.0
- → Enhanced check for colored text supporting area coverage and black detection
- → Enhanced page format check (Smaller, greater, equal, not equal)

# **PDF Assistant – Geometry Control**

→ create cut marks based on guidelines







# **Support of Security Label**

Labelfire/Primefire print of Security Labels:

PDF Toolbox tags images or pages for special security handling.

Special demands: remain Screening untouched, remain Color Management untouched

#### Either in:

#### **Color Editor**

→ Tagging images

#### or:

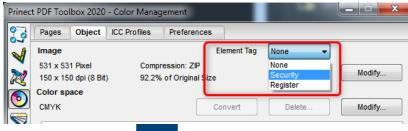
# **Assemble Pages**

→ Tagging entire pages

















# Barcode & VDP Editor



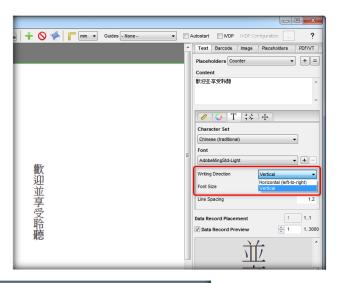
### **Barcode & VDP Editor**

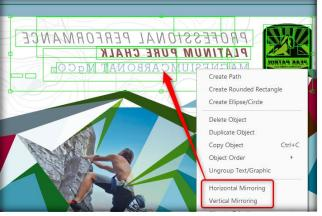
- → Support of various languages
- → Support of different writing direction (right to left or vertical)

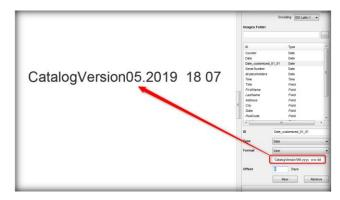
→ Horizontal and vertical mirroring for variable marks for printing on transparent substrate for stickers

- → Free date format placeholder using format strings like "dd.MM.yyyy HH:mm:ss"
  - → Tip:
    use 'apostrophe' to enter static text



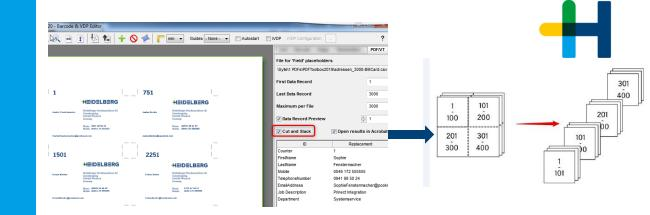


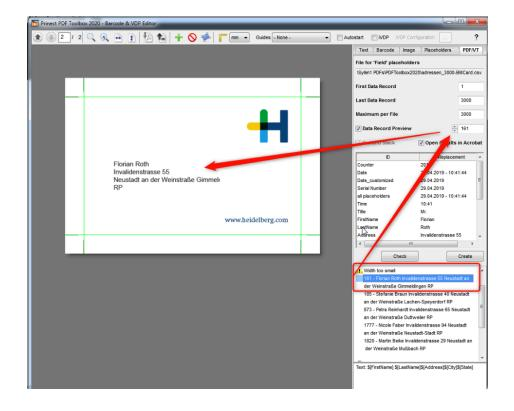




# **Barcode & VDP Editor**

- → Cut & Stack for PDF/VT creation for variable data on an imposed sheet
- → PDF/VT / iVDP: click in message window with results from "Check" will set corresponding data record as preview index









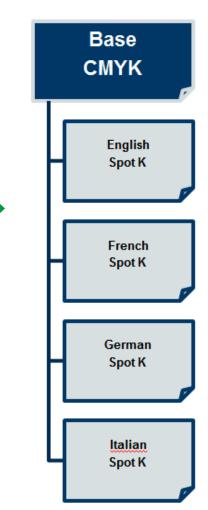
- Introduction

Can the product be printed with a change of the black plate only?

- 1. Base and the language versions are in *separated* files already:
- ? Do the already separated files delivered by my customer fit onto the base?
- ? Are all elements in version color set to overprint?
- ? Are there any other colors in the language layer?
- ? Are there any knockout effects?
- ? If there are knockouts are they set on purpose?
- ? Are there any knockout effects after the 5<sup>th</sup> color is mapped to Process?
- 2. The base and the versions are in one *composite* file.
- ? What elements can be splitted into version layer?



Base and the language versions are in *separated* files: The base and the versions are in one *combined* file.

















Problem in separated files:

o% version color fillings have knockout effects on the

Base when mapped to Black:




- → Warning for o% version colors in case of separated data
- → Highlighting of o% version colors

# CMYK + Version Black:



### CMYK:





- → Transparency now allowed in Combined PDF: objects using transparency will always be put into base
- → Integration in Prinect Cockpit
  Select page lists and choose "Check Versioning"
  from context menu
  - → Direct takeover with "cleanup" possible for separated PDFs



| International Prinect User Days | May 14 + 15, 2019



Assemble Documents. A new tool for easy creation of structured documents to be produced on a digital device.

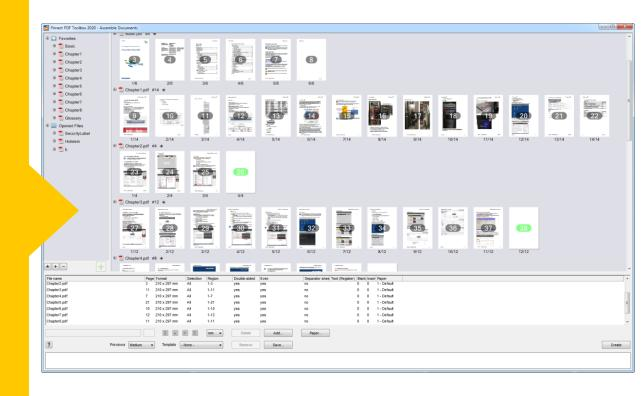


### **New: Assemble Documents**



New Tool for creation of structured documents like Operation manuals

- → Insert blank pages at end of a chapter
- → Automatic padding to even number of pages
- → Supporting templates and later editing of "Assemble Document PDF"
- → Insert Sheets, Register pages and generic paper types in cooperation with Prinect Digital Print
- → Licensing via PDF Assistant: Assemble Pages





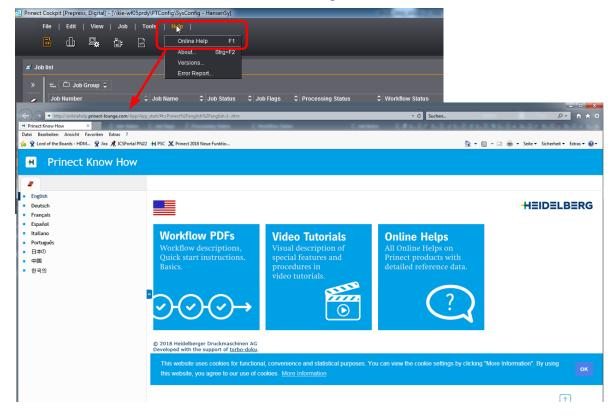
Help to find help...



✓ PDF documentation

"What is new in PDF Toolbox 2020" will be available on Installation USB Stick 2020:

✓ Video Tutorials or Online Help accessible from Prinect Cockpit:



✓ **PDF Toolbox Video Tutorials** available here:

http://onlinehelp.prinect-lounge.com/App/App\_vids/en/#t=Prinect%2Fvideotutorials%2Fvideotutorials-1-.htm









Thank you very much for your attention.

We are happy to answer your questions.