



Prinect Workflow What's possible with 2021.10?



Prinect 2021.10. News in a Nutshell



1. Continuous Release Mechanisms

- Ensure the use of more recent operating systems, software & devices
- Easy access to release notes, online documentation and video tutorials
- 2. Onboarding for H+

 (PMC Authentication Print Shop Analytics Prinect Direct)
- 3. "Quick start" for Prinect APSC
- 4. Offset & Digital Workflow improvements (DFE, PDF Toolbox, ...)

- **6.** Improves automation in
 - plate production

(Signa Auto Mark sets & multi process curves)

- plate logistics (with Plate Pilot sorted for press)
- 3rd Party Prepress connection with browser based PPF Handler
- 7. Offers new packaging / quality functionality
 - Spot color simulation Prinect Multicolor
 - handling of paper with different front/back
- 8. Interacts with Prinect Business Manager 7.25
 - and its packaging optimized version



Prinect Production. Upgrades & Updates included.





 → Receive all the latest upgrades and new technology from Prinect
 Production with your subscription.
 Get access to the Prinect service hotline

Previous years' Prinect Upgrades



One main version per year, one intermediate version in addition Prinect Maintenance Center (PMC) provides Updates / Upgrades*

(all customers with Production Manager / Maintenance contract or in Warranty)



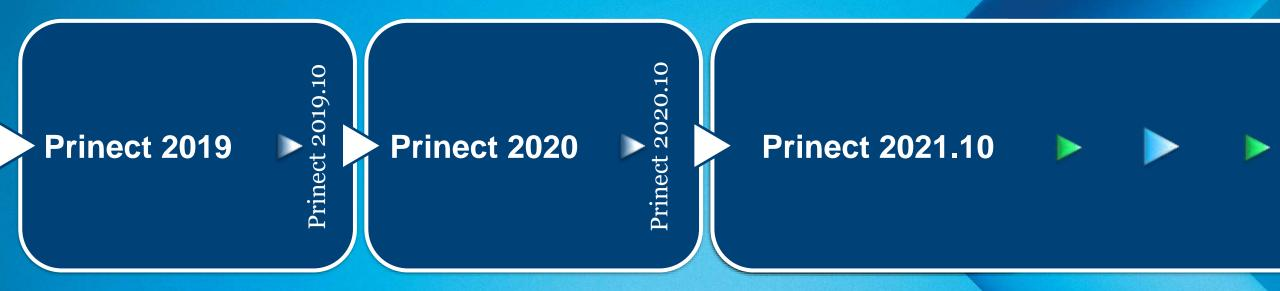
*SSU/Service involved



Cumulative Update Packages from Prinect 2021.10



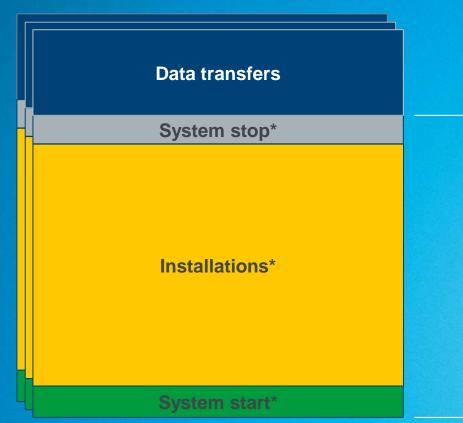
Cumulative Update Packages deployed via Prinect Maintenance Center (PMC) regularly (all customers with Production Manager / Maintenance contract or in Warranty)






Prinect Update Installation procedure until Prinect 2021





Downtime





*actions synchronized on all computers involved



Prinect Update Installation procedure 2021.10







NEW in 2021.10:

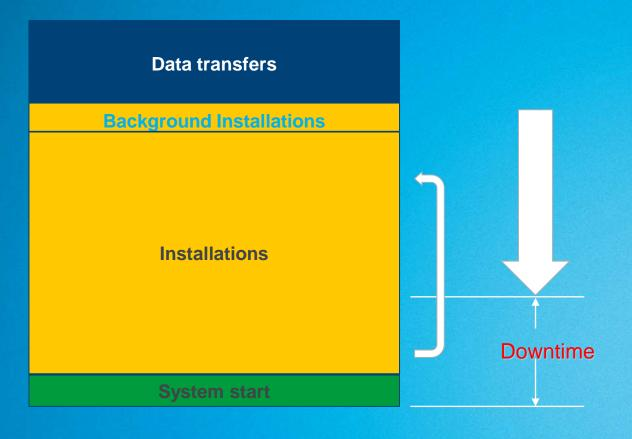
Background Installation Support (BIS)

Prinect Maintenance Center recognizes
background installable RUPs
and installs them BEFORE the system stop
- without disrupting production.

Initially, only a few installers are "background installable".

Prinect Update Installation procedure 2021.10.ff.





Background Installation Support (BIS)

further installers become background installable: further reduction of system downtime

Some non-background-installable components
will remain (e.g. drivers, 3rd Party components like MS-SQL etc.)

→ our goal:

change these components as rarely as possible.

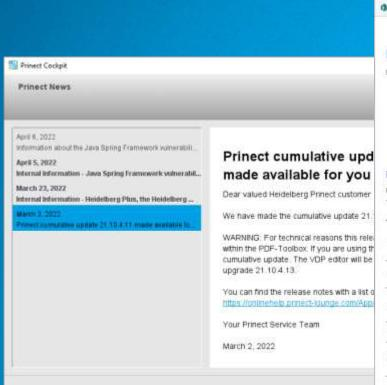
How do I know what's inside?

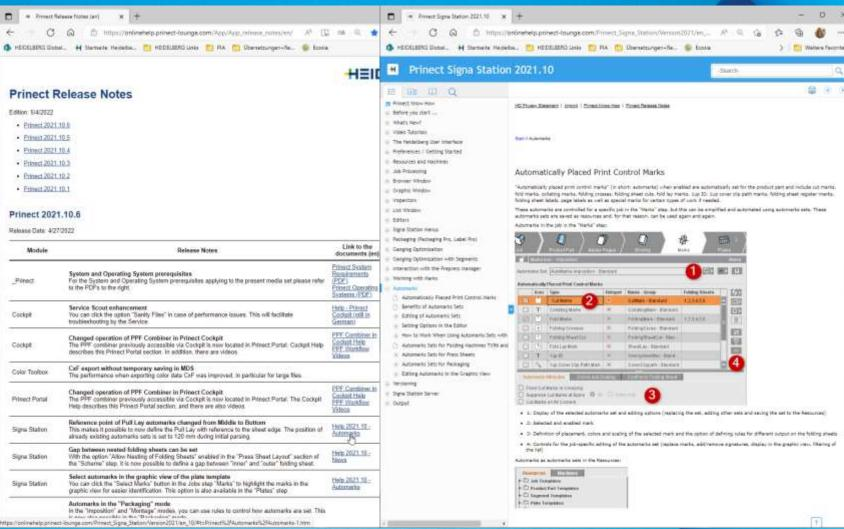




How do I know what's inside?

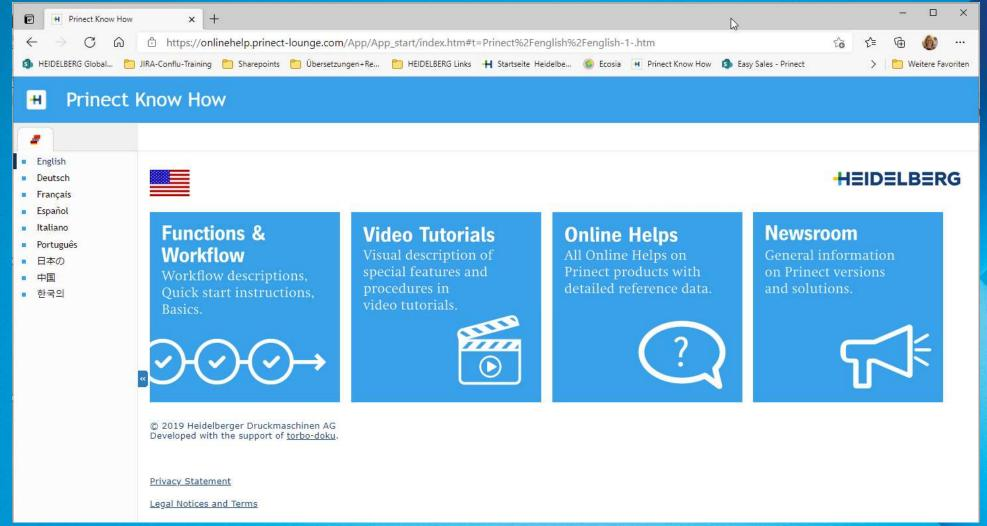












Prinect 2021.10.6. Works with ...



- → Windows Server 2022 64-bit
- → Windows 11 Professional 64-bit
- → macOS >= 12.0(Monterey)







HEIDELBERG



SERVICE,

eSHOP

Print Shop Analytics

CORPORATE COMMUNICATION

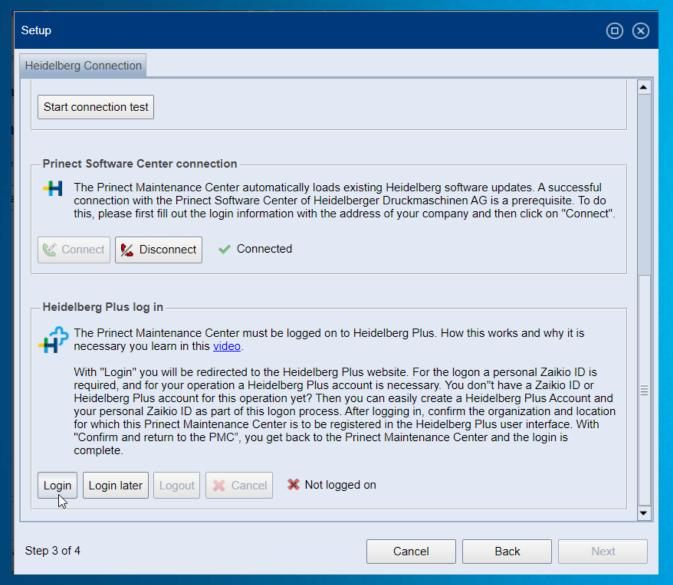
Prinect 2021.10.7

Prinect Direct



Connect Prinect 2021.10 to H+





- → from PMC 2021.10.7 onwards
- → contains link to <u>tutorial video</u>
 - important hint:
 agree on organization owner in
 advance
- → Authentication in PMC via H+ Account + Prinect Site ID



Prinect 2021.10.8. Additional Proofers supported

+

with Color Proof Pro 7.3

HP DesignJet Z6 RGB

HP DesignJet Z9 RGB

HP DesignJet Z6 RGB 24in

HP DesignJet Z9 RGB 24in

HP DesignJet Z6 Pro RGB

HP DesignJet Z9 Pro RGB



Canon imagePROGRAF GP-4000 CT Canon imagePROGRAF GP-4000 RGB Canon imagePROGRAF TX-2100 CT Canon imagePROGRAF TX-2100 RGB Canon imagePROGRAF TX-3100 CT Canon imagePROGRAF TX-3100 RGB Canon imagePROGRAF TX-4100 CT **Canon imagePROGRAF TX-4100 RGB** Canon imagePROGRAF TX-5210 CT Canon imagePROGRAF TX-5210 RGB Canon imagePROGRAF TX-5310 CT Canon imagePROGRAF TX-5310 RGB **Canon imagePROGRAF TX-5410 CT Canon imagePROGRAF TX-5410 RGB** Canon imagePROGRAF TZ-30000 CT Canon imagePROGRAF TZ-30000 RGB Canon imagePROGRAF TZ-5300 CT

Canon imagePROGRAF TZ-5300 RGB

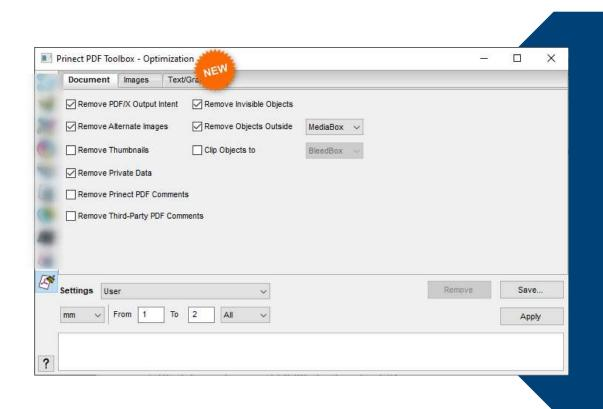








Prinect PDF Toolbox. Tried-and-tested problem solver once more improved in



- → Barcode/VDP Editor
- → PDF Optimization
- → Diecut / packaging
- → PDF Report / Preflight
- → Spotcolor handling
- → Assemble Documents

Workshops: No. 26/43 − PDF Toolbox →



Quick start with Prinect APSC 2021.10



Use standard curves to start

with only 3

clicks

What is the benefit?


- Provided standard curves are ready for use
- Compensation improves register accuracy by at least 50%
- Condition: print sequence is BCMY (spot colors subsequent)


Adapt curves easily to your needs


- By quick "click and draw"
- By measuring produced jobs and automatically improving curve

Workshops:

• No. 4 / 10: How to start quickly with Prinect APSC







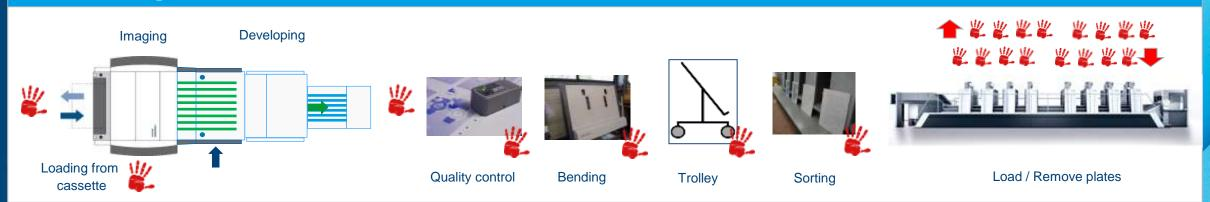


Push to Stop - reduce touchpoints using Plate Pilot

(Live Workshop No. 17/23)



Plate logistics w/o automation





Push to Stop – automated Plate logistics with Plate Pilot and Plate to Unit



Prinect Production Workflow Components involved / improved.





Prinect Cockpit

- Job acquistion and job data management
- Add pages
- Qualify and prepare



Signa Station

- Define layout
- Place all necessary marks



Scheduling

- Schedule jobs considering the delivery date
- Optimize job sequence

Different ways possible:

- MIS Scheduling
- Job sequencing with Portal Widget

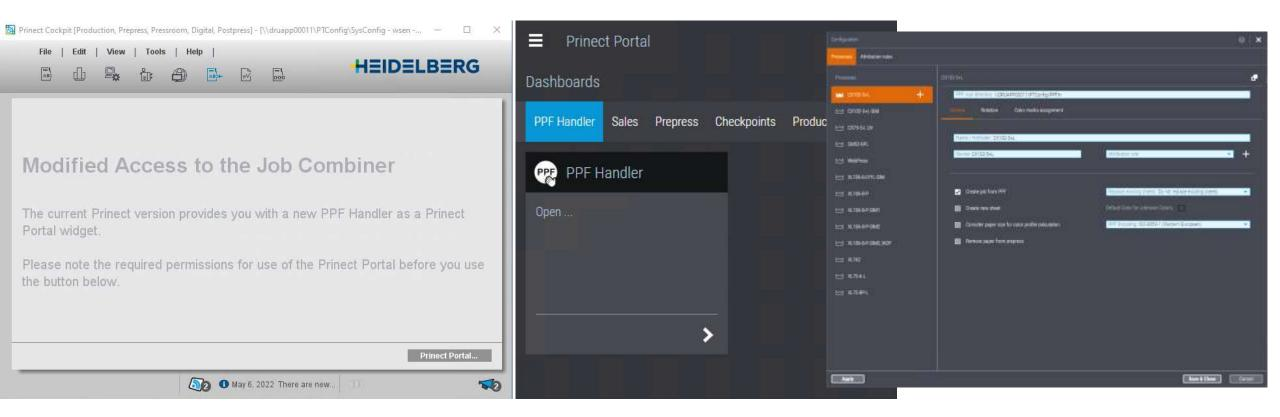


Plate Pilot

- Build plate stacks
- Output plates in the right order

Pressroom only? – Browser based PPF Handler





- → More automation and Push to Stop functionalities for 3rd Party Prepress users possible
- → Hands over color sequence from prepress to the press:



